



Log In Instructions for Charitable Trusts & Annuities

We celebrate your generosity and hope to make the experience of giving seamless and joyful. The following are general instructions to maximize your generosity and support the charities and causes that matter most to you as you continue your giving journey.

If you have questions, please don't hesitate to reach out to us at thrivent.com or 800-365-4172.

Thank you for trusting us with your generosity. We are grateful to serve you.

Contents

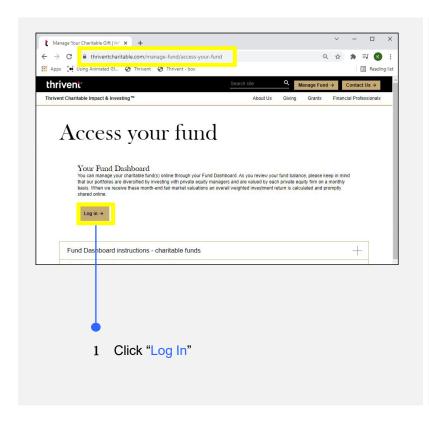
Step 1: Log In to Your Fund Dashboard	02
Step 2: Verify Your Account	03
Step 3: Enter Your New Password	04
Step 4: Log In & Explore Your Fund Dashboard	05

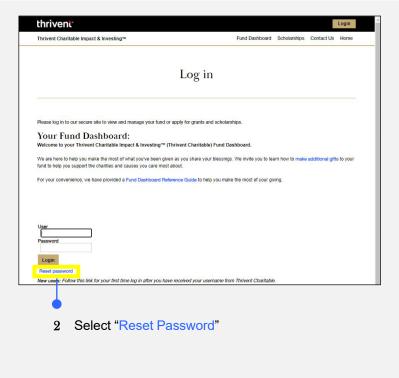
Step 1: Log In to Your Fund Dashboard

You can access your charitable fund(s) online through your fund dashboard. Here, you can view your fund balances and activity, recent fund statements, and other important documents.

To log in for the first time, go to https://www.thriventcharitable.com/manage-fund/access-your-fund.

- Once you arrive at the Access Your Fund page, click "Log In".
- Once you arrive at the Log In screen, select "Reset Password".



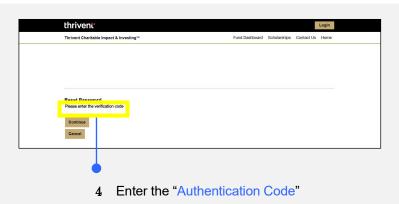


Step 2: Verify Your Account

After clicking on reset password, you will be directed to the Reset Password screen.

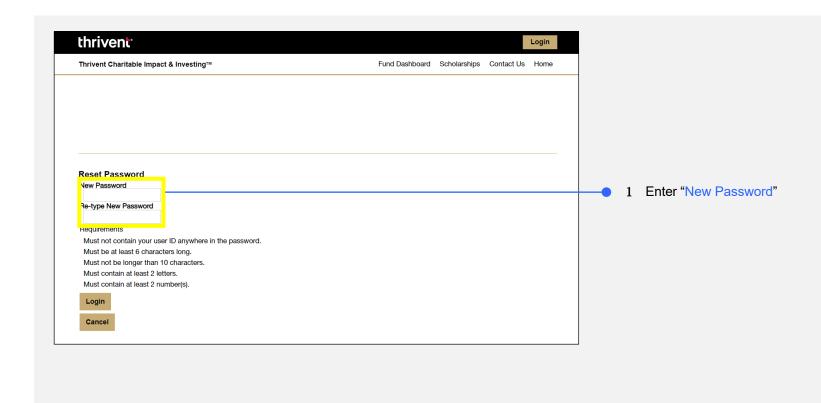
- Here, you will need to enter the "Username" you received in your Welcome Email from Thrivent Charitable and the "Primary Telephone Number" that you provided to Thrivent Charitable that you can receive a verification code on.
- You can select to receive a text-based ("Text Message") authentication code, or you can select to receive a phone "Call" with a verbal authentication code.
- 3 Once you select the method of receipt, click on the "Send Verification Code" button.
- 4 Once the Authentication screen loads, enter the "Authentication Code" you received via a phone call or text message.





Step 3: Enter Your New Password

- Enter a new password in the "New Password" field and also in the Re-Type field.
 - When entering a new password for your account, please follow the below requirements:
 - · Passwords must not contain your user ID anywhere in the password
 - · Passwords must be at least 6 characters long
 - · Passwords cannot be longer than 10 characters
 - · Passwords must contact at least 2 letters
 - Passwords must contact at least 2 number(s)

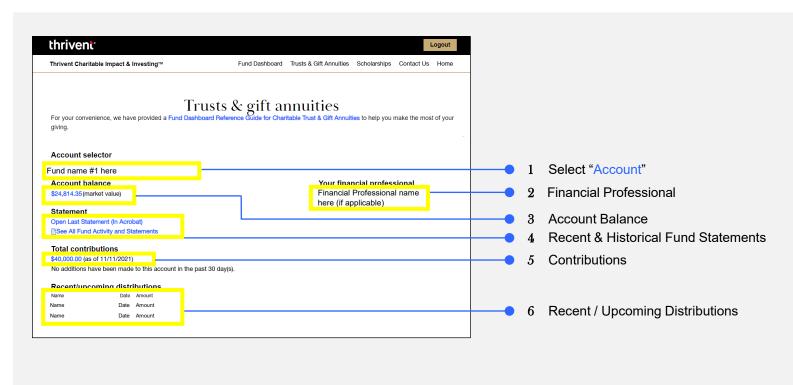


Step 4: Log In & Explore Your Fund Dashboard

Once your password has been submitted, and your account is confirmed, you will be able to use your new password to log in to your Fund Dashboard.

Once you are logged in, you can view your:

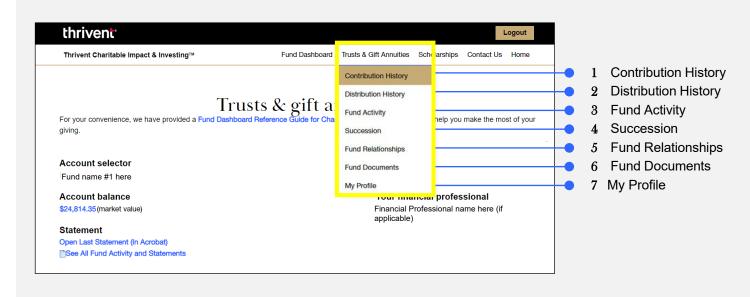
- Please note: If you have more than one trust/gift annuity, you can switch between them under the "Account" selector section
- 2 Your financial professional (If applicable)
- 3 Your account balance
- 4 Your recent and historical fund statements
- 5 Your contributions to your fund
- 6 Your recent and upcoming distributions



Step 4: Log In & Explore Your Fund Dashboard (Continued)

While logged in, you can also use the "Trusts & Gift Annuities" option in the top navigation bar to navigate to other helpful pages:

- 1 Contribution History
- 2 Distribution History
- 3 Fund Activity
- 4 Succession
- 5 Fund Relationships
- 6 Fund Documents
- 7 My Profile





Thrivent Charitable Impact & Investing®

Questions? Please don't hesitate to contact our team for additional assistance at thriventcharitable@thrivent.com or call 800-365-4172.

Thrivent Charitable Impact & Investing®, a separate legal entity from Thrivent, the marketing name for Thrivent Financial for Lutherans, is a public charity that serves individuals, organizations and the community through charitable planning, donor-advised funds and endowments. Thrivent Charitable Impact & Investing works collaboratively with Thrivent and its financial professionals.